European Population Conference 2014 25-28 June, Budapest

Educational expansion, "double status positions" and the transition to motherhood in Hungary

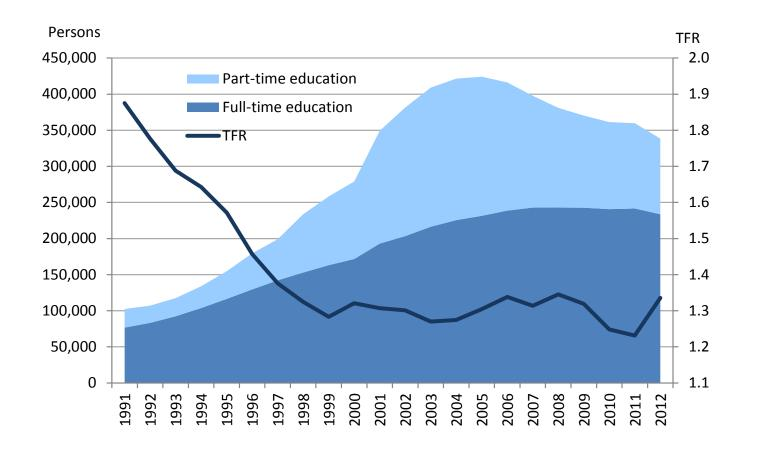
Zsolt Spéder* and Tamás Bartus*+

* Hungarian Demographic Research Institute

+ Corvinus University of Budapest



Expansion of part-time education



Vertical axis (left):

number of people

participating in education

Light blue: part-time

Dark blue: full-time

Vertical axis (right): TFR

Source:

Official Educational

Statistics, Vital statstitics



Presence of double status positions

Part-time enrolled are likely to be employed as well – double status positons.

Some evidence from the Hungarian GGS (data source will be described later)

Participation in education	% of not employed	% of employed
full-time	95.53	4.47
part-time	25.23	74.77
not participating	21.38	78.62

These are %s calculated across person-months



Questions we wish to answer empirically

- What are the implications of double status positions for the transition to first births?
 - We already know that participation in education is incompatible with childbearing (Blossfeld and Huinink 1991)
 - There is however mixed evidence on the effect of employment on the transition to motherhood
- Is the transition to motherhood even slower among women in double status positons than among those enrolled only?
 Or does it mitigate the conflict between being a student and being a mother?
- Does period changes the magnitude of the effects?



Two perspectives on the costs of childbearing

Two components of costs among students and employees

Component	Students	Employees
Social disapproval	+	0
	Students not "ready"	Employment compatible
	for motherhood	with motherhood
Wage penalty	+	+
	Late entry into labor market	Career interruption

Let us try to apply these perspectives to double status positions.....



Multiple role conflict hypothesis

Assumption: in double status positions, characteristics of enrolment and employment statuses simply add up.

Costs and fertility outcome	Students	+	Employees	=	Double
					status
Social disapproval	+		0		+
Wage penalty	+		+		++
Total	++		+		+++
Expected fertility	"low"		"high"		"lowest low"



Mitigated role conflict hypothesis

Assumption: in double status positions, employment status is the dominant one, which suppresses the characteristics of enrolment status

Costs and fertility outcome	Students	Employees	Double
			status
Social disapproval	+	0	0
Wage penalty	+	+	+
Total	++	+	+
Expected fertility	"low"	"high"	"high"



Data and variables

- Hungarian GGS (2001, 2004, 2008)
 - Panel data with retrospective birth, employment and educational histories
 - We have independent information on employment and enrolment statuses
- Sample: women born 1961-1983 (N=2462)
- Person-month dataset (324,811 records, 1020 conceptions, risk period starts when turning 14)
- Explanatory variables (in principle time-varying)
 - separate as well as combined categories of employment and enrolment
 - birth cohort categories (1961-65, 1966-70, 1971-75, 1976-83)
 - interactions among the status and cohort dummies
 - educational attainment (4 categories); age, age-squared



Composition of status categories

Means of selected variables in the person-month dataset

Variable	double status	employed only	enrolled only	other
	Status	Omy	Only	
Part-time enrolment	0.81	0	0.06	0
Age (time-varying)	22.67	24.76	17.51	22.37
Age group				
14-20	0.35	0.23	0.85	0.46
21-25	0.42	0.38	0.14	0.29
26-30	0.18	0.25	0.01	0.15
31+	0.05	0.14	0.00	0.10
Education				
primary or less	0.11	0.10	0.72	0.37
lower secondary	0.23	0.26	0.03	0.18
upper secondary	0.45	0.35	0.23	0.29
higher	0.21	0.29	0.02	0.15



How do we test the hypotheses and present results?

- Discrete-time event-history analysis / single-level logistic regression of conceptions using person-month data. (SEs adjusted for clustering on persons)
- We proceed in two steps, estimating the effect of
 - 1 separate enrolment and employment statuses
 - 2 combinations of the employment-enrolment statuses (in order to assess the effect of double status positions)
- In all steps, we
 - also include the interactions between status and cohort categories
 - control for birth cohort, educational level, age + age squared
 - display the effects of statuses conditional on birth cohort



Step 1: Effects of separate enrolment and employment statuses

Effects conditional on birth cohorts:

* 0.816*** 0.227
0.010
(3.923) (1.180)
-0.465** -1.219***
(2.749) (5.320)

^{*} *p*<0.05; ** *p*<0.01; *** *p*<0.001.

- These conditional effects are linear combinations of the main effect of enrolment and the interaction between enrolment and the respective cohort
- The underlying regresison model includes education, age and the square thereof as well



Step 2: Effects of combined employment-enrolment statuses

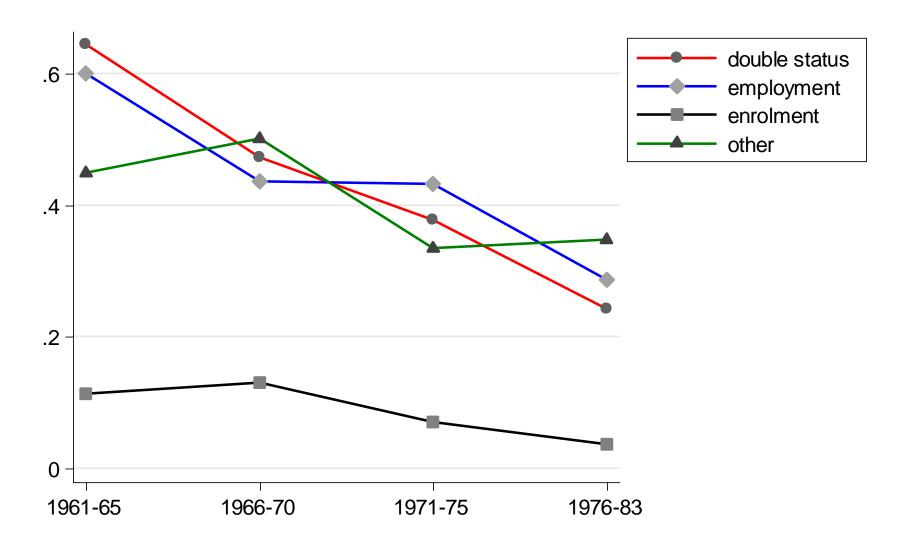
Reference category: double status position.

	1961-1965	1966-1970	1971-1975	1976-1983
Employment only	-0.071	-0.082	0.138	0.169
	(0.467)	(0.513)	(0.864)	(0.816)
Enrolment only	-1.748***	-1.292***	-1.677***	-1.891***
·	(7.121)	(5.312)	(5.838)	(6.264)

^{*} *p*<0.05; ** *p*<0.01; *** *p*<0.001.

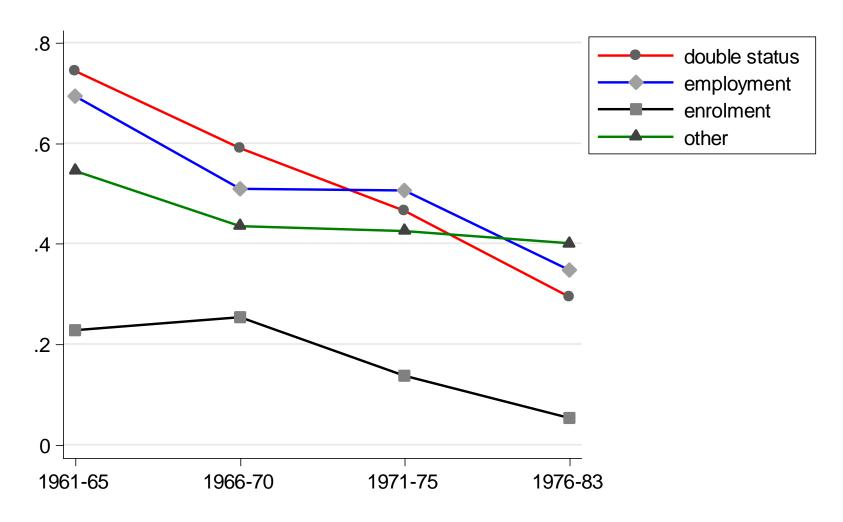


Predicted probability (%) of conception in a given month





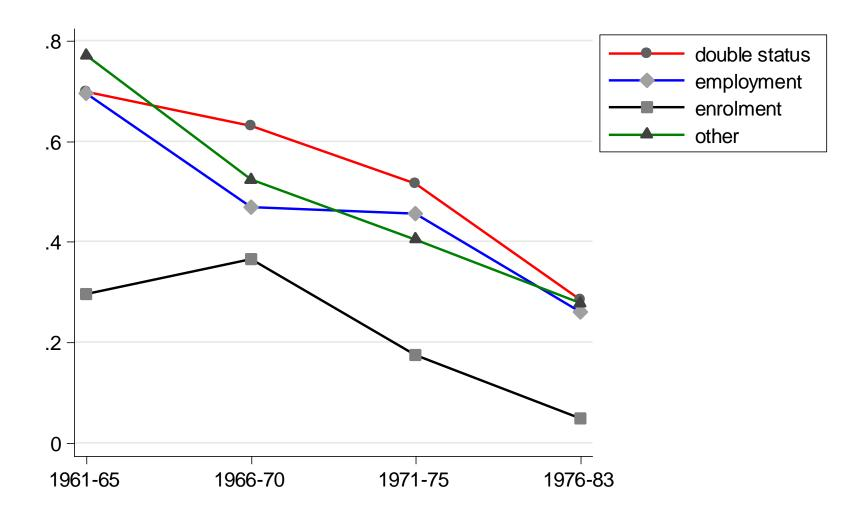
We get similar results in the sample of women aged 18+



Probabilities in a given month, displayed in percentage form



... and among women with at least upper secondary education



Probabilities in a given month, displayed in percentage form



What if enrolment is endogeneous?

- Enrolment is not given but chosen: women might prefer participation in education in order to delay the transition to motherhood.
- To account for endogeneity of enrolment, we estimate a bivariate probit model
- Birth equation: the same explanatory variables as before
- Enrolment equation:
 - cohort, education, interaction between cohort and education, age and square thereof,
 - father's and mother's education (when R was 14), # of siblings as excluded instruments



What if enrolment is endogeneous?

Effects conditional on birth cohorts:

Reference category: double status position.

1961-1965	1966-1970	1971-1975	1976-1983
0.124	0.122	0.196*	0.204*
(1.656)	(1.567)	(2.603)	(2.365)
-0.573***	-0.405***	-0.506***	-0.531***
(7.372)	(5.202)	(5.828)	(5.883)
	0.124 (1.656) -0.573***	0.124 0.122 (1.656) (1.567) -0.573*** -0.405***	0.124 0.122 0.196* (1.656) (1.567) (2.603) -0.573*** -0.405*** -0.506***

^{*} *p*<0.05; ** *p*<0.01; *** *p*<0.001.



Conclusions and discussion

- Participation in education has a negative effect which increased over time
- Double status also matters:
 - transition to motherhood between women in double status positions is more likely than among those enrolled only.
 - difference between double status positions and employment not robust
- Conclusion: the negative fertility effect of educational expansion is somewhat over-stated in the literature
- Open question: can our results be generalized? Or do they pick up the specificities of the Hungarian setting only?

